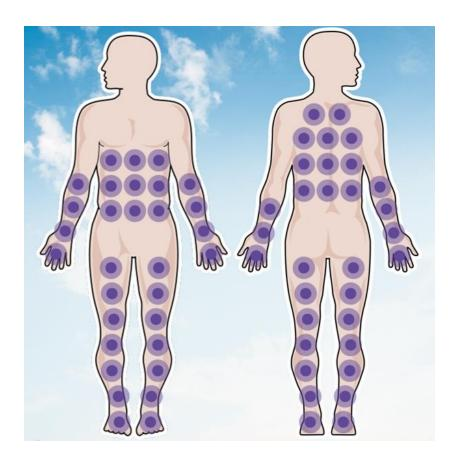
Patient Information Age 54

Disease information						
psoriasis type	Psoriasis Vulgaris					
presence + severity	Very Severe					
percentage Body cover	All the over the body					
The disease exists	2 Years					
Causes disease	Unknown					
Genetic? Then Who has the more Family	No					

Psoriasis Area	0 (Absent), 1 (Slight), 2 (Moderate), 3 (Severe), 4 (Very Severe)
Armpit	Severe
Arms	Severe
Elbows	Severe
Hands	Severe
Nails	Severe
Knees	Severe
Legs	Severe
feet	Severe

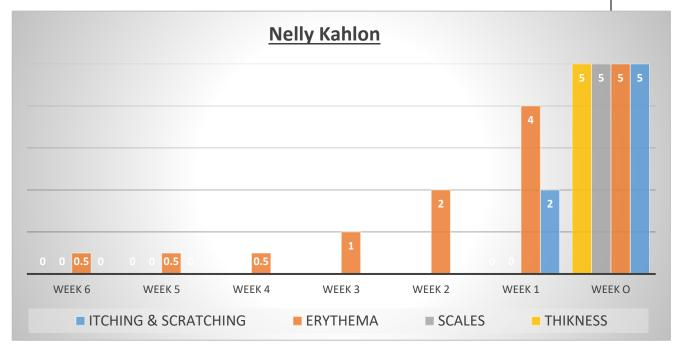
Proper Treatment				
The extent to which the patient followed treatment guideline	Good			
Level of Use	Very High			
General Feeling	Very Good			
Skin Improvement	Dramatic – The treatment was intense and they was a lot ointment needed.			
Side Effects	No			
Continuing Care	No			

Severity SEVERE



2

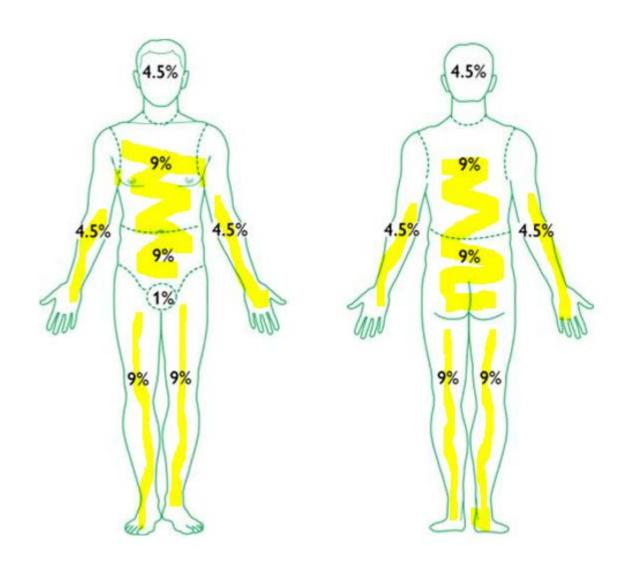
Nelly Kahlon	week o	week 1	week 2	week 3	week 4	week 5	week 6
ITCHING & SCRATCHING	5	2	0	0	0	0	0
ERYTHEMA	5	4	2	1	0.5	0.5	0.5
SCALES	5	0	0	0	0	0	0
THIKNESS	5	0	0	0	0	0	0



The patient was suffering from a bad type of Psoriasis that was spreading all over the body. Full recovery was after a 2 months.

The last photos shows the recovered lesions that left scars.

The scars that remained as stains of pigmentation needed another treatment that the patient is going through these days.



Before Using DermaZor – Week 0



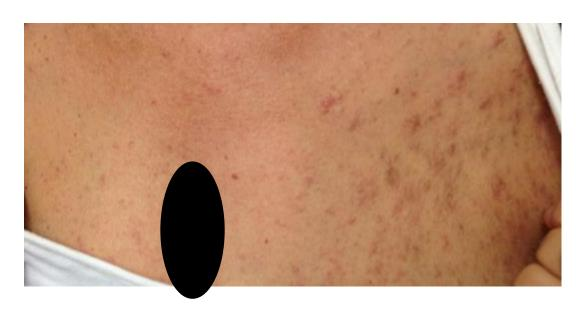
After 4 weeks – Week 4



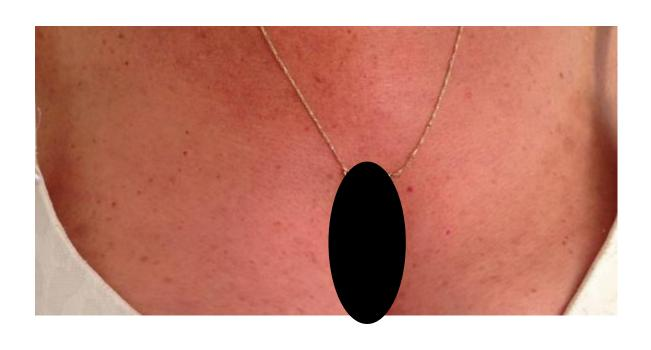




Before Using DermaZor – Week 0



After 4 weeks – Week 4



Before Using DermaZor – Week 0



After 4 weeks – Week 4



Before Using DermaZor – Week 0



After 4 weeks – Week 4

